Covid-19 Related Information for Municipalities and Schools

The Case for a Return to Local Representative Control and Fully Reopening Arkansas Schools, Businesses, and Communities

Presented By: Reopen Arkansas

EXECUTIVE SUMMARY: This paper is presented by the grassroots citizens' group, Reopen Arkansas, as a service to local elected municipal and school officials, and community leaders. It offers an overview of current Covid-19 (CV19) related information and discusses the need for a return to policy development and control by local and State elected officials. To date, local officials have had no voice in the development of CV19 policy in the State. Herein we suggest action to return to representative governance, with input by local officials in CV19 response decision making.

Covid-19, which began as a health crisis and, "two weeks to flatten the curve," has undeniably devolved into a political and social crisis. The latest medical data and science show CV19 is about as dangerous to the vast majority as the common flu. Our youth are at almost no risk. The State response is doing more damage than CV19 itself. Despite significant lobbying and persuasion attempts, the State Governor and the Arkansas Dept. of Heath (ADH) solely control the state response through perpetual "emergency" declarations. The Governor has declared he sees no end in sight. We are sustaining the "emergency" through a "casedemic", which bears no relationship to actual, communicable, disease. "Cases" are not infections – more on that below.

While the emergency has passed, we have failed to adjust the State response and CV19 policies accordingly, as we've learned more about CV19 and its actual risk. Hundreds, if not thousands, of Arkansas small businesses have been lost for good, affecting tens of thousands of business owners, families, and workers, yet we continue to impose unnecessary policies that restrict and harm our citizens, businesses, livelihoods, and liberty itself. Students, including those in higher education, are at a much greater risk of serious harm from the trip to campus than they are from CV19, yet we've instituted State education policies that risk significant and lasting social, emotional, health, and educational harm, all in the name of a virus which represents little to no risk to our youth.

The emergency is over. It is time to return to the representative governance called for in our Constitution and restore local representative voices to CV19 decision making. It is also time to adjust our policies to adopt a focused, risk-based approach. That approach should be centered on recommendations and advisories - not mandates – and focused on those actually at risk of serious adverse outcomes from CV19.

1. COVID-19 AT PRESENT – AN OVERVIEW AND RELATIVE RISK:

Knowledge and information regarding CV19 have evolved rapidly but have not always been reported in a timely and accurate manner. While Arkansas has reported approximately 1400 CV19 "related" deaths to date, according to the ADH via an Oct 9th, FOIA response, they are unable to differentiate as to the number of deaths "from" Covid-19 (with Covid-19 as the primary cause of death), as opposed to "with" CV19. (Ref Attachment 3). The vast majority had one or more serious underlying medical conditions. Further, ADH was and is unable to justify their isolation and quarantine of thousands of Arkansas Residents. When asked for data on the number or percentage of persons who contracted CV19 following isolation order due to contact with a probable or CV19 positive person, ADH admitted they did not track this data.

a. The below ADH data, show the relative risk of hospitalization in various demographic groups in Arkansas, and relative risk in visiting various public places. As you can see, the risk is minimal, and nearly non-existent in our youth populations:

		Rates per		Rates per	
REDCap 10/7/2020	Current	100,000	Total	100,000	
Hospitalization	886	29.4	5740	190.5	0.197
Gender			1		
Male	452	30.5	2833	191.4	
Female	433	28.2	2903	189.3	
Transgender	0	-		-	
Unknown	*	-	-	-	
Race/Ethnicity					
White	518	21.4	3330	137.3	
Black	212	43.3	1662	339.4	
AI_AN	•	*	13	38.4	
Asian	15	59.8	61	343.4	
NH_PI	24	53.6	163	343.4	
Multiracial	•	+	17	-	
Other	54	-	313	-	
Unknown	60	-	181	-	
Hispanic	91	39.0	692	296.8	
Age Group					
0-17 years	27	3.8	131	18.6	
18-24 years	37	13.2	194	69.1	
25-44 years	128	16.7	933	121.9	14
45-64 years	244	32.4	1970	261.6	0.26
65+ years	449	87.7	2510	490.4	0.499
With underlying condition	315	10.5	2828	93.8	
Vent	139	4.6	715	23.7	0.02
Vent_Age Group					
0-24 years	*	*	9	0.9	
25-44 years	12	2.6	80	10.5	
45-64 years	47	5.2	268	35.6	
64+ years	76	14.8	357	69.8	
Vent_with underlying condition	61	2.0	345	11.4	

Data source: REDCap, CDC Wonder

REDCap Data Retrieved October 7, 2020 at 9 AM.

* Counts less than 5 are suppressed.

Note: Hospitalization rates are calculated by the number of residents of a defined area who are hospitalized with a positive SARS-CoV-2 laboratory test divided by the total population within that defined area.

Note: Bridged-race Vintage 2018 (2010-2018) postcensal population estimates (released by NCHS on 6/25/2019). Available on CDC WONDER.

Community Exposures and Hospitalizations - REDCap (10-7-20)

Table 1. Individuals Have Been to One of The Following Locations in the 14 Days Prior to Onset of Symptoms or Positive Test.

Community exposures	N	Rate per 100,000	01
Restaurant	3068	101.8	0.1%0
Bar	359	11.9	
Outdoor venues	418		0.01%
Gym/Indoor athletic facility	641	21.3	0.02%
Casino	127	4.2	
Church	2695	89.4	0.09%
Outdoor athletic facility (sports)	444	14.7	
Retail Stores	7538	250.1	0.2%

Note: One Individual can report multiple locations.

Note: Of the 7538 that reported retail stores, 5992 also reported other locations.

Table 2. Hospitalization Rate per 100,000 by Time of COVID-19 testing.

Hospitalization	N	Rate per 100,000
COVID tested when admit	2036	67.6
COVID tested after admit	2739	90.9
COVID tested before admit	630	20.9
missing test date	12	0.4

Data source: REDCap, CDC Wonder

Data Retrieved October 7, 2020 at 9 AM.

Note: Hospitalization rates are calculated by the number of residents of a defined area who are hospitalized with a positive SARS-CoV-2 laboratory test divided by the total population within that defined area.

Note: Bridged-race Vintage 2018 (2010-2018) postcensal population estimates (released by NCHS on 6/25/2019). Available on CDC WONDER Online Database. Accessed at http://wonder.cdc.gov/bridged-race-v2018.html on September 1, 2020 12 PM

b. Initial estimates based on Chinese data assumed a very high 20% hospitalization rate, which led to the strategy of 'flattening the curve' to avoid overburdening hospitals. However, population-based antibody studies and data have since shown that actual hospitalization rates are under 1%, which is within the range of hospitalization rates for normal influenza (1 to 2%).

c. The CDC found that Covid-19 hospitalization rates for people aged 65 and over are, "within ranges of influenza hospitalization rates with rates slightly higher for people aged 18 to 64 and 'much lower' (compared to influenza) for people under 18."

*Source "a" and "b" above: <u>https://www.cdc.gov/coronavirus/2019-ncov/covid-data/covidview/index.html</u> <u>https://swprs.org/studies-on-covid-19-lethality/</u>

According to Swiss Policy Research, an independent, nonpartisan research group, the following are the current (Sept 2020) CV19 related facts supporting the case for a return to normalized pre-CV19 social, economic and school policies:

d. The median age of Covid deaths in most Western countries is <u>over 80 years</u> – e.g. 84 years in Sweden – and <u>only about 4%</u> of the deceased had no serious preconditions. In contrast to flu pandemics, the age and risk profile of deaths thus essentially corresponds to <u>normal mortality</u>.

e. According to the latest immunological studies, the overall **lethality of Covid-19** (IFR) in the general population ranges <u>between 0.1% and 0.5%</u> in most countries, which is comparable to the medium influenza pandemics of 1957 and 1968.

f. For people at high risk or high exposure (including healthcare workers), <u>early or</u> <u>prophylactic</u> treatment is essential to prevent progression of the disease.

g. In countries like the UK (with lockdown) and Sweden (without lockdown), **overall mortality** since the beginning of the year <u>is in the range of</u> a strong influenza season.

h. In most places, the **risk of death** for the healthy general population of school and working age is comparable to <u>a daily car ride to work</u>. The risk was initially overestimated because many people with only mild or no symptoms were not taken into account.

i. About 80% of all people <u>develop only</u> mild symptoms or no symptoms. Even among 70-79 year-olds, <u>about 60%</u> develop only **mild symptoms**. About 95% of all people develop at most <u>moderate symptoms</u> and do not require hospitalization.

j. Up to 60% of all people <u>may already have</u> a partial **T-cell immune response** against the new coronavirus due to contact with previous coronaviruses (i.e. cold viruses). Moreover, up to 60% of children and about 6% of adults <u>may already have</u> cross-reactive antibodies.

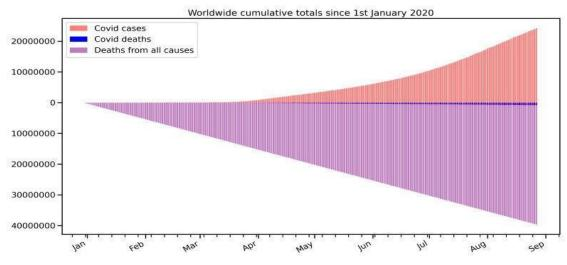
k. The median age of Covid deaths in most Western countries is <u>over 80 years</u> – e.g.
84 years in Sweden – and <u>only about 4%</u> of the deceased had no serious preconditions.
In contrast to flu pandemics, the age and risk profile of deaths thus essentially corresponds to <u>normal mortality</u>.

I. Numerous <u>internationally renowned experts</u> in the fields of virology, immunology and epidemiology, consider the measures taken to be <u>counterproductive</u> and recommend rapid <u>natural immunization</u> of the general population and protection of risk groups.

m. According to the UN, <u>1.6 billion people</u> around the world are at immediate risk of losing their livelihood. Several experts predict that the measures will claim <u>far more</u> <u>lives</u> than the virus itself.

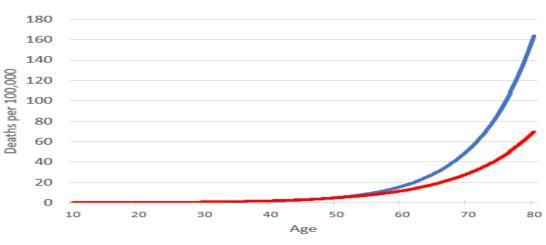
* Source "d" – "m" above: <u>https://swprs.org/facts-about-covid-</u> <u>19/?fbclid=IwAR2VcLLrrJEcKMwa0NYK4WG9eb16IyaHqe_8mTLWsxwZH7nses9O--y8Rxw</u> n. Via a series of just 7 <u>charts and graphs</u>, Swiss Policy Research presents a telling story of the skewed information consistently presented to the public. Below are a couple – we urge you to view the rest. "Chart number one (below) shows global Covid deaths* by September in blue (about 1 million) versus global all-cause deaths in purple (about 40 million). The chart also shows the cumulative number of global Covid "cases" (i.e. positive PCR tests) – the so-called "casedemic" on top of the pandemic."

* this presumes the accuracy of death counts; however, since the worldwide definition of a Covid "death" was expanded to include deaths "with" CV19, as opposed to "from" CV19, this data is highly suspect



Global Covid deaths and "cases" vs. all-cause deaths (interpolated data; source: <u>OWD</u>)

Chart number two compares mortality by age for Covid and for seasonal influenza (based on US CDC data). Below 50 years, influenza is on par with influenza; above 50 years, Covid is somewhat deadlier than seasonal influenza (for which vaccines are available).



Flu vs Covid -19: Mortality Comparison

Flu vs. Covid mortality by age (CC/CDC). Zoom to age 50.

o. On Oct 4th, 2020, over 30 world-renowned epidemiologists and public health scientists led by Harvard, Oxford, and Stanford University epidemiologists, came together in the United States and signed an accord voicing their grave concerns about the damaging physical and mental health impacts of the current COVID-19 policies, and calling for an end to the Covid-19 policies. They conclude the policies will cause irreparable harm, leading to greater excess mortality. They recommend an approach they termed "Focused Protection", protecting the most vulnerable and high-risk, while returning those at low risk to normal pre-Covid social, work, and educational activities. As of Oct 5th, 2020, they had been joined by over 5000 additional public health experts, scientists and physicians calling for an end to current CV19 policies. Over 50,000 members of the public have also signed the accord.

2. <u>PCR TESTING - SHORTCOMINGS, PITFALLS, AND "CASES":</u>

Arkansas and the US in general have based their CV19 response and policies on and around PCR testing. PCR tests are highly sensitive and detect bits of viral RNA in the body. They were never intended for medical diagnostics, and lack the ability to differentiate between live, contagious virus, and dead viral remnants which remain in the body long after a person has recovered from an infection. Kary Mullis, the inventor of the PCR test regarded <u>PCR as inappropriate to detect a viral infection</u>.

In the U.S., PCR Cycle Thresholds of between 35 - <40 are the norm. Cvcle Thresholds (Ct) vary according to PCR test manufacturer, and generally range between Ct 30 - <40. There is some correlation between Ct and viral load, with higher Ct values representing low viral load, or no live, contagious viral load at all. Generally, the higher the Ct, the greater the likelihood that "positive" results are not representative of active, contagious disease (Ref Attachment 1, PCR Testing). According to ADH, Arkansas currently uses a Cycle Threshold of 42. We know of no other laboratory or agency using cycle thresholds of >40 to report positive PCR test results. The CDC Emergency Use Instruction, and the use manual for PCR tests used by Arkansas (ElmarPerkin) establishes Limits of Detection (LOD), with mean Ct for LOD at between 31 - 37. LOD confirmation studies for tests determine the lowest detectable concentration of 2019-nCoV2 (CV19) at which approximately 95% of all (true positive) replicates test positive. * Thus, results from tests using Ct greater than established LOD should be considered indeterminant. The Arkansas practice of using high Cycle Thresholds of <42, exceeding the mean Ct LOD is likely resulting in detection of "positive cases" in persons long-recovered from past, mild or asymptomatic CV19 infections, and/or generating a higher ratio of false positives. These "cases" are unlikely to have any correlation to live, contagious disease, and are likely resulting in unnecessary isolation and guarantine.

While numerous scientists, medical officials, and even the press to a lesser degree, have voiced concerns about the use of PCR testing as a medical diagnostic tool and the pitfalls surrounding PCR use, those concerns have been largely ignored. The wide use of the PCR test in the asymptomatic public (also a practice never adopted prior to CV19) is presently resulting in a "casedemic" absent of any relationship to communicable disease, or the actual spread or advancement CV19. The following is a brief look at PCR testing concerns demonstrating a need for reevaluation of the State's dependence on PCR testing as a basis for policy decisions, and quarantine or isolation of citizens with no symptoms of disease or illness.

a. According to the authors of *PCR Positives, What Do They Mean?* "Symptoms and signs of Covid19 are necessary to support the claim that the subject is or can be infectious. But calling *PCR* positives "cases" does not specify whether the persons have carried the virus for long or whether it is "active." This could lead to the finding of many "cases" as a function of the number of PCR tests conducted. For example, if 20% of a population are PCR positive, the number of PCR tests that are carried out, the larger the fraction of the population that is confirmed; but this might not speak of (active disease) changes in the population. That is, it is possible that the population was infected already long before deciding to test and PCR positives would therefore not speak of an advancing pandemic." *Source: https://www.cebm.net/covid-19/pcr-positives-what-do-they-mean/?fbclid=IwAR3MY_71w2TfV8JjwdYHW2DnfRLMJiMKv_gfizQwzclLj-1QYwJ7KWcH2iE

b. According to the authors of *Diagnosing Covid-19: The Danger of Over-reliance on Positive Test Results*, "Unlike previous epidemics, in addressing COVID-19 nearly all international health organizations and national health ministries have treated a single positive result from a PCR-based test as confirmation of infection, even in asymptomatic persons without any history of exposure. This is based on a widespread belief that positive results in these tests are highly reliable. However, data on PCR-based tests for similar viruses show that PCR-based testing produces enough false positive results to make positive results highly unreliable over a broad range of real-world scenarios. This has clinical and case management implications, and affects an array of epidemiological statistics, including the asymptomatic ratio, prevalence, and hospitalization and death rates. Steps should be taken to raise awareness of false positives, reduce their frequency, and mitigate effects. In the interim, positive results in asymptomatic individuals not confirmed by a second test should be considered suspect."

In closing and regarding "cases", cases have never before in other disease been defined simply by a test, which in the case of CV19 does not indicate the presence of active, live virus or contagion, to the exclusion of clinical symptoms of illness. In Arkansas, the definition of "case" has been expanded to include "probable" cases, which require neither a positive CV19 test or clinical symptoms of disease in some instances. The hyper-focus on "case" counts is misleading and is responsible for creating an inaccurate representation of the degree of CV19 contagion in the

community. It further creates undue anxiety in the public, especially our elderly, which itself may be detrimental to their mental and physical health and wellbeing. This is an egregious practice by the ADH and State officials and consideration of more accurate reporting methods should be sought and implemented.

3. RISK TO YOUTH AND SCHOOL POLICIES:

We now know that the risk of serious adverse outcomes to children is near statistical zero. Children do not appear to play a major role in the spread of CV19, either in a school environment or outside of a school environment. There is simply no medical reason or scientific evidence to close, modify, limit, or restrict our public schools.

According to a real-time study by Brown University, which looks at data collected from more than 550 schools across 47 states, the study found no support for the fear of school reopening as a source of significant CV19 spread. According to the national real-time, <u>Covid 19 School Response Dashboard</u>, as of Oct 2nd, 2020 the study included over ½ Million Students and the confirmed student infection rate was just 0.06 percent, with no reported hospitalizations. The confirmed teacher/staff infection rate was only slightly higher, at just 0.24 percent.

Source: Covid 19 School Response Dashboard (linked above) and article:

https://www.npr.org/2020/09/23/915738935/new-dashboard-tracks-coronavirus-cases-in-schools-across-47states?fbclid=IwAR0Goe53Dy_f7gmS56cYIcnopO5XnBKc5Lcdeli5avu30IUHi4uS7n5dQkA

Additionally, a look at world-wide evidence which never closed their schools shows:

a. At no time was there <u>a medical reason</u> for the closure of **elementary schools**, as the risk of disease and transmission in children is <u>extremely low</u>. There is also <u>no</u> <u>medical reason</u> for small classes, masks, or 'social distancing' rules in elementary schools.

* Source: https://swprs.org/facts-about-covid-

19/?fbclid=IwAR2VcLLrrJEcKMwa0NYK4WG9eb16IyaHqe_8mTLWsxwZH7nses9O--y8Rxw

b. "Data from the Netherlands also confirms the current understanding that children play a minor role in the spread of the novel coronavirus. The virus is mainly spread between adults and from adult family members to children. The spread of COVID-19 among children or from children to adults is less common." Source: https://www.rivm.nl/en/novel-coronavirus-covid-19/children-and-covid-19

c. "Our investigation found no evidence of children infecting teachers. One secondary case (in a child in a high school) was presumed to have been infected following close contact with two student cases. The other secondary case was presumed to have been infected by a staff member (teacher) who was a case. SARS-CoV-2 transmission in children in schools appears considerably less than seen for other respiratory viruses, such as influenza. In contrast to influenza, data from both virus and antibody testing to date suggest that children are not the primary drivers of COVID-19 spread in schools or in the community. This is consistent with data from international studies showing low

rates of disease in children and suggesting limited spread among children and from children to adults. Data from the whole of NSW also demonstrate children (aged <19 years) represent 4% of all cases of COVID-19 despite being approximately 23% of the population."

Source: http://ncirs.org.au/sites/default/files/2020-04/NCIRS%20NSW%20Schools%20COVID_Summary_FINAL%20public_26%20April%202020.pdf

d. Lastly, and perhaps most importantly, "<u>The Moral Case for Opening Schools</u>," tells us: "Herd immunity cannot eliminate deaths; like ordinary flu viruses, Covid-19 will remain endemic even if a vaccine arrives. But herd immunity ends the epidemic by greatly slowing the spread. The elderly and other high-risk people still need to be careful—and Gupta favors continuing policies to shield them from the virus—but the best long-term strategy for protecting them is letting low-risk people build up herd immunity right now. That means reopening schools and allowing young people to study and congregate without masks."

"Martin Kulldorff, a Harvard epidemiologist, noted that not a single child in Sweden has died from Covid, and that Swedish teachers did not suffer unusually high rates of infection, even though the country never closed schools for those under 16, and didn't force students to wear masks. For American children under 14, the risk of dying from Covid is lower than the risk of dying from the flu or pneumonia, according to the calculations of Avik Roy, President of the Foundation for Research on Equal Opportunity. For teenagers and young adults, it's much lower than the risk of being murdered. For anyone under 55, it's lower than the risk of dying from cancer, or from heart disease. If college students are willing to get in a car, why should they be terrified of sitting in a lecture hall, or expelled for socializing?"

Source: <u>https://www.city-journal.org/achieving-herd-</u> immunity?fbclid=IwAR3yBbl4kPrqZZY12YWOZr3TgNsKqA1QcljA6fDg0vrI5R9HjBhTu72k-aQ#.X2qP1wlxEBJ.twitter

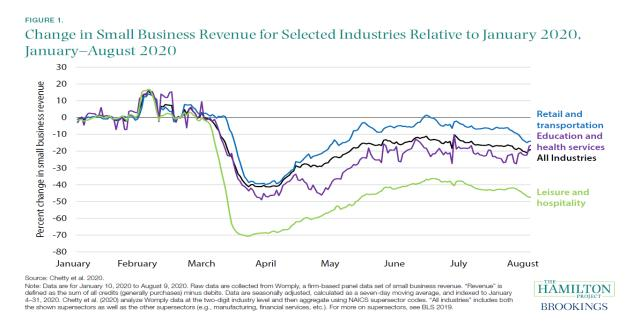
4. SOCIO-ECONOMIC INFORMATION – REOPEN BUSINESSES UNRESTRICTED:

While specific data detailing the total adverse economic impact in Arkansas is difficult to assess at this point, CV19 has created a significant economic crisis. Arkansas Unemployment indicators are significantly higher. According to government data, the Arkansas leisure and tourism industry alone has lost nearly 17.5K jobs since 2019, resulting in approximately \$200K in lost tax revenue just in the tourism sector. The Little Rock Convention Center has had 325 events cancelled, resulting in \$36 Million of economic impact. There are countless other anecdotal examples of the devastating effects our CV19 policies, not the virus, has had on the Arkansas economy. According to the Brookings Institute, the following adverse economic impacts are due to CV19:

Fact 1: Small business revenue is down 20 percent since January.

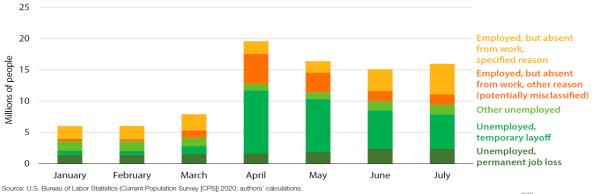
The COVID-19 pandemic has been particularly damaging for small businesses, which represent the majority of businesses in the United States and employ nearly half of all

private sector workers. Figure 1 shows how the different small business sectors have been affected by this downturn, highlighting severe declines in revenue among the leisure and hospitality as well as education and health services sectors. Compared to January 2020, average daily revenue as of August 9 was down by 47.5 percent in the leisure and hospitality sector; aggregate small business revenue across all industries had fallen by 19.1 percent.



Fact 2: The decline in business revenue has caused many firms to become insolvent. Hamilton (2020) estimates that by July nearly 420,000 small businesses had failed since the start of the pandemic, the number of failures typically seen in an entire year.

Fact 3: The number of labor force participants not at work quadrupled from January to April. FIGURE 5.



HAMILTON BROOKINGS

Prime-Age Population by Selected Labor Force Statuses, January-July 2020

Sources to a bureat of basics (content ophation republic of the population of the po labor force

Fact 4: The number of people not in the labor force who want a job spiked by 4.5 million in April and has remained elevated.

Fact 5: Low-income families with children were most likely to experience an income shock.

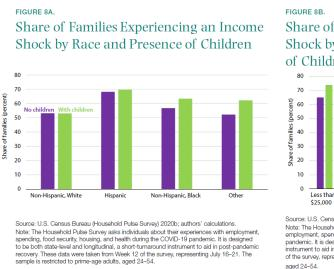
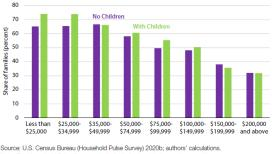


FIGURE 8B. Share of Families Experiencing an Income Shock by Household Income and Presence of Children



Note: The Household Pulse Survey asks individuals about their experiences with employment, spending, food security, housing, and health during the COVID-19 pandemic. It's designed to be obth state-level and longitudinal, a short-turnaround instrument to aid in post-pandemic recovery. These data were taken from Week 12 of the survey, representing July 16–21. The sample is restricted to prime-age adults, aged 24–54.

Fact 6: In 26 states, more than one in five households was behind on rent in July.

Fact 7: From 2018 to mid-2020, the rate of food insecurity doubled for households with children.

*Source Section 4, Fact 1-7: <u>https://www.brookings.edu/research/ten-facts-about-covid-19-and-the-u-s-economy/</u>

5. <u>A WORD ON MASKS:</u>

No discussion of CV19 policies or reopening would be complete without a brief discussion of the State mask mandate. The Governor's directive on mandatory mask wear is perhaps the most divisive and arbitrary of all the 47+ mandates issued by the Governor and Department of Health. One has only to look at the mandate itself to wonder if there was any scientific, data-based, thought in development of the mandate. For instance, mask wear is required for ages 10 and above - why 10? Mask wear is required in a restaurant while standing/walking, but not seated. The examples of the arbitrary and scientifically unsupported nature of the mandate are too numerous to address herein.

However, the stand-out for scientifically unsupported, arbitrary mask policy is undoubtedly the school mask wear mandates and policies. Masks are completely unnecessary in a youth population neither significantly at risk from CV19, nor believed to be spreaders of the virus. Not only are they unnecessary, significant evidence is emerging to show they are both unhealthy and dangerous. * There are numerous instances and reports of masks causing injury (unconsciousness) and illness (respiratory, bacterial pneumonia, impetigo, gum and dental disease). That is to say nothing of the adverse psychological and social effects of mask wear in youth populations, and society at large. We will not delve deeply into the science here, other than to say there is NO reliable scientific evidence supporting that mask wear in the general population reduces viral spread. (*See Attachment 2, Mask Studies and Information).

The face mask requirement at schools is damaging for children's general well-being and should be abolished. In an open letter to the Belgian Education Minister, 70 doctors wrote in part: "Mandatory face masks in schools are a major threat to their (children's) development. It ignores the essential needs of the growing child. The well-being of children and young people is highly dependent on emotional attachment to others.... "the face mask requirement makes school a threatening and unsafe environment, where emotional closeness becomes difficult." "There is no large-scale evidence that wearing face masks in a non-professional environment has any positive effect on the spread of viruses, let alone on general health. Meanwhile, healthy children living through Covid-19 heal without complications as a standard and they subsequently contribute to the protection of their fellow human beings by increasing group immunity." The physicians conclude: "The only sensible measure to prevent serious illness and mortality caused by Covid-19 is to isolate individual teachers and individual children at increased risk." **

say/?fbclid=IwAR3Uo0W3orH2wfHuuV9W_le4l42pTAknO9gljDMS68MGc0Q3T_EV4djatt0

** we now know that healthy children simply are not at significant risk of Covid-19

Via the medical journal article <u>Nonpharmaceutical Measures for Pandemic Influenza in</u> <u>Nonhealthcare Settings-Personal Protective and Environmental Measures</u>, May 2020, the authors reviewed the evidence base on the effectiveness of nonpharmaceutical personal protective measures and environmental hygiene measures in nonhealthcare settings. They conclude in part: "Although mechanistic studies support the *potential* effect of hand hygiene or face masks, evidence from 14 randomized controlled trials of these measures did not support a substantial effect on transmission of laboratoryconfirmed influenza." A recent <u>study by CDC</u> found that 70 percent of Covid-19 patients reported "always" wearing a mask, and 85% reported "always' or "often" wearing a mask:

<i><-</i>	■ www.cdc.gov	-> ·
	Morbidity and Morta	lity Weekly
	Characteristics of symptomatic adults ≥18 years who ive SARS-CoV-2 test results (N = 314) [*] — United Stat	
Characteristic	Case-patient (n = 154)	5
Previous close contac	t with a person with known COVID-19 (missing = 1)	
No	89 (57.8)	
Yes	65 (42.2)	
	contact with known COVID-19 (n = 88)	
Family	33 (50.8)	
Friend	9 (13.8)	
Work colleague	11 (16.9)	
Other**	6 (9.2)	-
		a =)
Reported use of cloth	face covering or mask 14 days before illness onset (missin	
Reported use of cloth Never	face covering or mask 14 days before illness onset (missin 6 (3.9)	-
Never	6 (3.9)	
Never Rarely	6 (3.9) 6 (3.9)	

One may say, "but the State policy requires masks." We simply point that out that the State Emergency Services Act, under which the Governor's declarations and ADH directives have been promulgated, as well Health Department statutes, require that any policies be based on the best reasonably available science and information. We believe the best reasonably available science and information in no way supports the Governor's mask directive specifically, nor the Health Department recommendations on mask wear in general. We urge you to challenge the state directives and mask wear (especially school mask wear) policies, which are at best ineffective in reducing CV19 spread, and at worst harmful or dangerous to our citizens – especially our youth.

6. SUMMARY/CONCLUSION:

In closing, while we hear from many elected and school officials that, "we have no power – the Governor is running everything," that does not represent the full picture. Often it is from leaders who simply don't know what to do, or are abdicating their leadership responsibilities. We now know much more about relative risk from Covid 19. Covid-19 is not the ultra-dangerous virus the press and certain politicians have made it out to be. For those not in the categories of very elderly, with serious other disease, Covid 19 represents risk on-par with the normal flu, or significantly less for our youth.

We offer you a step in the right direction in pursuit of ending the perpetual "emergency" declarations. We call on local elected officials to call for and support change that returns governing back to where it should be – local and State elected representatives – not a quasi-dictatorship from the Governor's office and Health Department. We also urge County Disaster representatives to seek modifications to harmful and unnecessary State Emergency Directives. Local representative government facilitates decisions at local and regional levels responsive to local area needs. It is time to return to representative government where our local elected officials have a voice in the CV19 response, to include the many declarations and directives which are adversely affecting our businesses, communities, schools, and individual liberty itself. Attached hereto is one of many steps you can take to lead and reclaim representative government in your community and our State.

We urge every quorum court, city council, school board, and local Chamber of Commerce to, without delay, support and adopt a resolution calling for the restoration of representative government in our State. A sample resolution is appended as Attachment 1. We further urge municipalities to take legal action where necessary and appropriate to restore representative governance.

SAMPLE MUNICIPAL COVID-19 RESOLUTION

A RESOLUTION BY THE (CITY/COUNTY OF/SCHOOL BOARD OF) IN SUPPORT OF RESTORING FREEDOM, CHOICE, OPPORTUNITY, AND RETURN GOVERNANCE BACK TO LOCAL AND STATE ELECTED OFFICIALS

WHEREAS, the (City of _____, Arkansas) is a thriving municipality responsibly enacting ordinances and affirming resolutions for the safety, prosperity, and wellbeing of its citizens, families, students, visitors, and business; and

WHEREAS, the (City of _____, Arkansas) businesses and citizens have demonstrated tremendous courage, perseverance, restraint and outstanding decision-making capabilities; and

WHEREAS, the initial health emergency declared by Arkansas Governor Asa Hutchinson for the purpose of assuring hospitals and State emergency resources were not overwhelmed no longer exists; and

WHEREAS, the economy of the (City of ______) and the livelihoods and wellbeing of its citizens is being adversely affected by the continuing emergency executive orders, the plethora of Department of Health directives, and the excessive and inconsistent State control over local governments, schools, businesses, and citizens beyond what is reasonable and necessary; and

WHEREAS, being in a continual state of emergency since March 2020, the citizens and business of the City of ______, Arkansas feel the perpetual extensions of a state of emergency by means of the Emergency Services Act is an overreach of the spirit and intent of the law bypassing and circumventing the representative governance called for in our State constitution, and a main contributor to said damage and harms.

THEREFORE, BE IT RESOLVED THIS _____ day of _____, 2020, that

THE (CITY OF/COUNTY OF) ______ ARKANSAS strongly encourages and supports an end to the inconsistent, harmful, and damaging directives and policies against the citizens, schools, and businesses of the City of ______ Arkansas. We call for the Governor of the State of Arkansas to restore a Representative Government of the people, by the people and for the people by ending the perpetual state of emergency without direct legislative involvement and returning governing authority back to local and state elected officials.

Attachment 2 Additional Resources and References:

Medical Science and Herd Immunity:

Open letter from physicians on social crisis and no medical support for lockdowns: https://docs4opendebate.be/en/openletter/?fbclid=IwAR13ifU04uSegT_LOjxw1RN6kU5tu3_euUHH14r90YO5zZrcPlyO2GYFkxc

Dr Fauci on Herd Immunity

https://www.andrewbostom.org/2020/09/educating-dr-fauci-on-herd-immunity-and-covid-19completing-what-rand-paul-began/

Graphic description of Herd Immunity https://www.patreon.com/posts/lets-explain-42096268

School Information and Youth Covid-19 Risk:

Moral case for Reopening schools https://www.city-journal.org/achieving-herd-immunity#.X2gP1wlxEBJ.twitter

Covid-19 Medical Studies Regarding Children and Youth (Oct 2020) https://www.rcpch.ac.uk/resources/covid-19-research-evidencesummaries?fbclid=IwAR2puRO7Tot03xin95n5gGkgJzZJbwN73CNRzSwHKbcxHF uwsEyAVE2uhw

It's Not Safe to Keep Schools Closed

https://committeetounleashprosperity.com/wpcontent/uploads/2020/07/CTUP_NotSafeToKeepSchoolsClosed_Study-1.pdf

https://rationalground.com/wp-content/uploads/2020/08/472271783-Answers-to-Anti-Schoolers-on-Korea-Israel-Chicago-and-Georgia.pdf

US DOE Questions and Answers for K-12 Public Schools In the Current COVID-19 Environment.

https://www2.ed.gov/about/offices/list/ocr/docs/ga-covid-20200928.pdf

Rise of Bacterial Pneumonia (due to mask wear):

https://www.globalresearch.ca/medical-doctor-warns-bacterial-pneumonias-rise-maskwearing/5725848?fbclid=lwAR1oneVn0Lg-qgtGoIh0fM4X7a5Af40AEob56ErVqkX6PDPFQQLGaGZ1vNs

Masks are Ineffective and Harmful (Detailed Section, Studies/Info on harms to youth)

https://www.meehanmd.com/blog/2020-10-10-an-evidence-based-scientific-analysis-of-why-masks-are-ineffectiveunnecessary-and-harmful/?fbclid=IwAR1oyGEZtX_5Lp6tIT4m_bQAwerER7tmNu4TaegokpccCyRoi659GBjvEdE

Higher Education Testing:

As of September 22nd, 2020, there were 48,299 reported COVID-19 Cases at 37 US Universities, with only 2 Hospitalizations and ZERO deaths.

~48,300 "+ C19 tests" nea		ted C19 hospitalizations, and	d zero reported deaths
University	Reported C19+,	Reported	Reported C19
_	"Cases" (N)*	Hospitalizations (N)**	Deaths (N)***
(1) U of Alabama sys	2729	0	0
(2) U of Georgia	2901	0	0
(3) U of Kentucky	1645	0	0
(4) Ohio State U	2638	0	0
(5) U of Dayton	1242	0	0
(6) Miami U of OH	1372	0	0
(7) Illinois State U	1334	0	0
(8) U of Iowa	1908	0	0
(9) Missouri State U	960	0	0
(10) U of Kansas	882	0	0
(11) Kansas State U	707	0	0
(12) Penn State U	1182	0	0
(13) U of Wisconsin	2684	1	0
(14) U of Miami	394	0	0
(15) U of S Carolina	2256	0	0
(16) U of Arizona	2137	0	0
(17) Notre Dame U	688	0	0
(18) Temple University	448	0	0
(19) James Madison Ú	1465	0	0
(20) Texas Tech U	1332	0	0
(21) U of Texas	955	0	0
(22) Texas Christian U	917	0	0
(23) Texas A & M U	1330	0	0
(24) U of Illinois	2138	0	0
(25) Iowa State U	1021	0	0
(26) East Carolina U	889	0	0
(27) U of N Carolina	1085	0	0
(28) N Carolina State U	957	0	0
(29) Auburn U	1654	0	0
(30) Arizona State U	807	0	0
(31) San Diego State U	845	1	0
(32) Ball State U	965	0	0
(33) U of N. Dakota	712	0	0
(34) U of Cent Florida	895	0	0
(35) U of Florida	653	0	0
(36) Oklahoma State U	892	0	0
(37) SUNY-Oneonta	680	0	0
Totals (N)	48,299	2**	0
			reaction amplification & datastion

9/22/20 update on C19 among students on campus since August, from 37 U.S. universities: Despite ~48,300 "+ C19 tests" near absence of reported C19 hospitalizations, and zero reported deaths

*As of data accessed 9/22/20; ostensibly by reverse transcriptase polymerase chain reaction amplification & detection of C19 viral RNA, or C19 nucleocapsid protein antigen detection by immunofluorescent assay(s); **As originally noted here: https://witter.com/andrewbostom/status/1302438825063591936; https://bit.ly/3mHD3Be "Kansas college student hospitalized with suspected case of multisystem inflammatory syndrome", but the KS college was unidentified; However 1 of the now 845 C19+ students at SDSU was hospitalized "1st SDSU Student Among COVID-19 Surge Hospitalized as Cases Reach 440." https://www.nbcsandiego.com/news/investigations/1st-sdsu-student-among-covid-19-surge-hospitalized-as-cases-reach-440/2402332/ and 1 U-Wisc-Madison student was hospitalized out of 2684 C19+ https://wkw.com/2020/09/16/first-known-uw-madison-student-hospitalized-with-covid-19/

https://undergroundnewswire.news/2020/09/27/after-48299-covid-19-cases-at-37-us-universities-only-2hospitalizations-and-zero-deaths/

Covid-19 PCR Testing:

Clinical Utility of (PCR) Cycle Threshold

https://www.cebm.net/study/covid-19-clinical-utility-of-cycle-thresholdvalues/?fbclid=IwAR1GGVkJmjk9GirNF1HRICdN1b9G8nb_5mxooBgrb_JIAQeTmplgUtNOj6g

To Interpret the SARS-CoV-2 (PCR) Test, Consider the Cycle Threshold Value

https://academic.oup.com/cid/advance-article/doi/10.1093/cid/ciaa619/5841456?fbclid=IwAR2k7BM7VVS5sI_J4xSq-72CGfHW8mZJyheB3vJzwcL5Q7kWFUC5ZV3Gpzw

Up to 90% of Covid 19 Cases could be false positives

https://westphaliantimes.com/international-experts-suggest-that-up-to-90-of-canadian-covid-cases-could-be-false-positives/?fbclid=IwAR2u9jrGv9UVy2l2IWXyOt7yDzMws1hYeIKnZKTwsnMNetLgnKdsq4-MEFE

Why mass PCR testing of the Healthy and Asymptomatic is Counter-Productive

https://rationalground.com/why-mass-pcr-testing-of-the-healthy-and-asymptomatic-is-currently-counterproductive/?fbclid=IwAR3Rg2GheM84eRXFL_UR0ZE1XFAw4TM44KV2J6o7Jd7ct8kokUA5IVBbpvA

Mask Science and Information:

Face Masks lack of safety and ineffectiveness (comprehensive compilation of scientific studies and medical journal articles) (10/10/2020)

https://www.greenmedinfo.com/anti-therapeutic-action/face-masks-lack-safety-and-ineffectivenessresearch?fbclid=IwAR2NOjfCCOkwwKOUJdWxKQkmSJbERWgWb313502vPxcIwggY_pChRthKdu0

An Evidence Based Scientific Analysis of why Masks are Ineffective, Unnecessary, and Harmful:

https://www.meehanmd.com/blog/2020-10-10-an-evidence-based-scientific-analysis-of-why-masks-are-ineffectiveunnecessary-and-harmful/?fbclid=IwAR1oyGEZtX_5Lp6tIT4m_bQAwerER7tmNu4TaegokpccCyRoi659GBjvEdE

Masks Note Effective and Harmful to your Health

https://www.primarydoctor.org/masks-noteffect?fbclid=IwAR0DbaKuEJAdewL_ZfISFo31BQSY3Jm2VvrYBqUy4YgS0Xm4-PiGEtFh6NE

Masks Don't Work: A review of Science Relevant to Covid 19

From Denis G. Rancourt, PhD, Canadian research scientist https://www.rcreader.com/commentary/masks-dont-work-covid-a-review-of-science-relevant-to-covide-19-socialpolicy?fbclid=lwAR0tKtYT5RV_IrYZfrLfgMKKf45s9wjxA8XnAXy0BFXhWrn5jz8OZM9NhOc

Uncompromised Science on Masks (last updated 10 Sept. 2020)

https://docs.google.com/document/d/13Xt6pN_VASGOd3abMafH2Jj3Y2MMnj9NYF512KJLJ2M/edit

Face Masks, Lies, Damn Lies, and Public Health Officials: "A Growing Body of Evidence"

From Denis G. Rancourt, PhD, Canadian research scientist https://www.researchgate.net/publication/343399832 Face masks lies damn lies and public health officials A gr owing body of evidence Why Masks are Ineffective and Harmful: https://www.meehanmd.com/blog/2020-10-10-an-evidence-based-scientific-analysis-of-why-masks-are-ineffective-unnecessary-and-harmful/?fbclid=lwAR1oyGEZtX_5Lp6tlT4m_bQAwerER7tmNu4TaegokpccCyRoi659GBjvEdE

Government Responsibility:

Could unchecked gov't power be more dangerous than the threat of infectious disease? https://standforhealthfreedom.com/blog/coronavirus/

"... it's crucial that any measures government officials take are supported by science and are proportional to the threats they are trying to mitigate."

"... Experts believe the coronavirus primarily endangers the elderly and those with underlying health conditions. As such, we believe that policy makers should focus their efforts on reducing risks for that population while evaluating the effects widespread quarantines will have — on our nation's economy and our citizens' physical and emotional wellbeing. No one should ever be collateral damage in a war against infectious disease."

"... In addition to safeguarding the public's health, elected officials have an obligation to uphold the civil liberties and constitutional rights of their constituents. One cannot be sacrificed or exchanged for the other."

ATTACHMENT 3: Arkansas Department of Heath FOIA Response Regarding Covid 19 Related Deaths/Comorbidities

From:		
Sent:	Monday, October 5, 2020 9:56 AM	
To:		
Cc	Lynda Lynda	
Subject:	RE: FOIA Response for legislative request	

Shirley,

In response to Request #2:

We used the CDC online source to answer this question. We are not in position now to be able to group comorbidities and we depend on NCHS classifications. The counts below reflect the certificates that are coded by NCHS at time of reporting. At the time of reporting there were 1,166 certificates where COVID-19 was listed in the cause of death. The table below is conditions contributing to deaths involving COVID-19. Based on the way the data is provided there is not a way to distinguish when COVID-19 was the underlying cause, versus when it was only a contributing factor on the death certificate. CDC website: https://www.cdc.gov/nchs/mss/ssrr/cond-weekly/index.htm?fbclid=IwAR3-wrg3tTKK5-StOHPGAHWFV03Dfslki0KsDEPQpWmPbKtp6EsoVV2Qs1Q

Condition	Age Group	Total
Diabetes	0-24	0
Diabetes	25-34	**
Diabetes	35-44	**
Diabetes	45-54	**.
Diabetes	55-64	34
Diabetes	65-74	44
Diabetes	75-84	43
Diabetes	85+	29
Diabetes	All Ages	172
Obesity	0-24	**
Obesity	25-34	**
Obesity	35-44	**
Obesity	45-54	**
Obesity	55-64	10
Obesity	65-74	**
Obesity	75-84	**
Obesity	85+	0

Obesity	All Ages	33
Hypertensive diseases	0-24	0
Hypertensive diseases	25-34	**
Hypertensive diseases	35-44	**
Hypertensive diseases	45-54	
Hypertensive diseases	55-64	29
Hypertensive diseases	65-74	40
Hypertensive diseases	75-84	71
Hypertensive diseases	85+	67
Hypertensive diseases	All Ages	219
Ischemic heart disease	0-24	**
lschemic heart disease	25-34	0
Ischemic heart disease	35-44	0
Ischemic heart disease	45-54	80
Ischemic heart disease	55-64	10
lschemic heart disease	65-74	23
Ischemic heart disease	75-84	40
Ischemic heart disease	85+	33
Ischemic heart disease	All Ages	113
Heart failure	0-24	0
Heart failure	25-34	0
Heart failure	35-44	**
Heart failure	45-54	**
Heart failure	55-64	14
Heart failure	65-74	10
Heart failure	75-84	21
Heart failure	85+	40
Heart failure	All Ages	90
Cerebrovascular diseases	0-24	0
Cerebrovascular diseases	25-34	0
Cerebrovascular diseases	35-44	0
Cerebrovascular diseases	45-54	**
Cerebrovascular diseases	55-64	4.4
Cerebrovascular diseases	65-74	**
Cerebrovascular diseases	75-84	12
Cerebrovascular diseases	85+	10

2⁸⁴ - + 1